appear to be significantly broader than the other resonances. Thus, the low-temperature spectra (Figure 1) give no evidence of freezing out of a "classical" norbornyl cation. This means only that if one views the spectra in terms of rapidly equilibrating classical ions, the barrier of that equilibration must be lower than about 3 kcal mol⁻¹. Within this limitation, one can adopt a different view. The recent studies of the appropriately deuterium labeled norbornyl cation by Saunders show very small isotopic splittings owing to perturbation of symmetry.¹⁵ This result is stronger support, albeit less direct, for the "nonclassical" symmetrical norbornyl cation. We anticipate that we shall be able to conduct MAS ¹³C NMR spectroscopy in the 30 K range in the future and look forward to additional studies of this and other cations over this extended temperature range.

Acknowledgment. We thank the National Science Foundation for financial support (Industry/University Cooperative Program, Grant CHE-8020743) and IBM Instruments, Inc., for postdoctoral support (V.K.M.). The skilled assistance of R. D. Kendrick is gratefully acknowledged. We thank Dr. J. R. Lyerla for his interest and help in this work and Professor Martin Saunders for stimulating discussions.

Registry No. 2-Norbornyl cation, 24321-81-1.

(15) Saunders, M. A.; Kates, M. R. J. Am. Chem. Soc. 1980, 102, 6867.

Stable Vinyl Cations. Direct Spectroscopic Observation of Vinyl-Substituted Vinyl Cations

Hans-Ullrich Siehl*

Institut für Organische Chemie der Universität Tübingen, D-7400 Tübigen Federal Republic of Germany

Herbert Mayr*

Institut für Organische Chemie der Universität Erlangen-Nürnberg D-8520 Erlangen, Federal Republic of Germany Received September 8, 1981

Vinyl cations, although well established as reactive intermediates^{1a} and predicted to be rather stable thermodynamically,^{1b} have been rather elusive toward direct spectroscopic observation. Attempts to generate vinyl cations via SbF5-assisted heterolysis of α -arylvinyl halides resulted in attack of SbF₅ at the alkene π system and formation of σ complexes.² Protonation of alkynes under strongly acidic conditions also failed to give stable vinyl cation solutions;³ rapid inter-⁴ and intramolecular⁵ sequential reactions took place instead. Hitherto the only spectroscopic evidence comes from treatment of α -alkynyl alcohols with superacids, leading to alkynylcarbenium ions, which may be regarded as vinyl cations if the allenic resonance structure is important.⁶

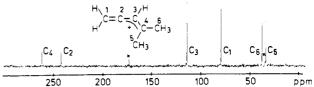
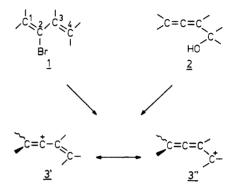


Figure 1. ¹³C NMR spectrum of cation 3a in SO₂ClF/SO₂F₂ (2:1) at -120 °C. Peaks marked × are due to CD₃COCl used as capillary lock.

We now report the first generation and NMR spectroscopic observation of α -vinyl-substituted vinyl cations 3, which have previously been encountered as short-lived intermediates.

Grob and Spaar studied solvolysis reactions of 2-bromo-1,3butadienes and found particularly large rate enhancements through methyl groups at C_4 , in accord with intermediate vinyl cations $3' \leftrightarrow 3''$. Reactions of α -allenyl alcohols 2 with aqueous acid



to give α,β -unsaturated ketones were also suggested to proceed via vinyl cations 3.8 Since conjugated double bonds are more stable than cumulated double bonds, vinyl cations 3 can be expected to form more readily from 2 than from 1.

Clean solutions of 3a-c in SO₂ClF/SO₂F₂ were obtained by reaction of alcohols 2a-c⁹ with SbF₅ using Saunders' "molecular beam" method.¹⁰ The ¹³C NMR spectra (Table I) were recorded at -120 °C and assigned by off-resonance and proton-coupled spectra (Figure 1). Single-frequency proton-decoupled spectra were used to confirm the assignments.

In all cations, C_2 and C_4 absorb at very low field, indicating location of positive charge at these positions. Contribution of both resonance structures 3^{\prime} and $3^{\prime\prime}$ is thus confirmed. The small chemical shift difference between C_3 in 3 and 2 shows that this position does not carry significant charge. The C₁ resonances are also quite similar in cations 3 and precursors 2, since the C_1C_2 π system cannot interact with the electron-deficient orbital at C₂. Hindered rotation around the C_3-C_4 bond is responsible for the nonequivalence of C_5 and C_6 .

Small, but significant, effects on chemical shifts are generated by methyl substitution at C_1 . The shift of C_1 corresponds to the normal α^{σ} -CH₃ effect in allenes ($\simeq 10 \text{ ppm/CH}_3 \text{ group}$)¹¹ and is almost identical for alcohols 2a-c and cations 3a-c. While C_3 is practically unaffected by C_1 substituents, the chemical shifts of C_2 and C_4 show opposite trends in series 2 and 3. In the alcohols 2, C₁-methyl groups exert the normal β^{π} -CH₃ effect on C₂ (\simeq -3 ppm/CH₃ group) in allenes¹¹ and do not influence the remote C_4 . In cations 3, however, C_2 is deshielded and C_4 is shielded by methyl groups at C_1 . CC hyperconjugation, which is more effective than CH hyperconjugation, can account for this effect since the C1-CH3 bond is ideally oriented (dihedral angle of 0°) for interaction with

^{(1) (}a) Stang, P. J.; Rappoport, Z.; Hanack, M.; Subramanian, L. R., "Vinyl Cations"; Academic Press: New York, 1979. (b) Mayr, H.; Schneider, R.; Wilhelm, D.; Schleyer, P. v. R. J. Org. Chem., in press. (2) Siehl, H.-U.; Hanack, M. J. Am. Chem. Soc. **1980**, 102, 2686.

⁽³⁾ Ferrocenyl-stabilized vinyl cations are accessible in this way and have been characterized by ¹H NMR spectroscopy: Abram, T. S.; Watts, W. E. J. Chem. Soc., Perkin Trans. 1 1977, 1522.
(4) Olah, G. A.; Staral, J. S.; Spear, R. J.; Liang, G. J. Am. Chem. Soc.

^{1975, 97, 5489.}

⁽⁵⁾ Olah, G. A.; Mayr, H. J. Am. Chem. Soc. 1976, 98, 7333; 1978, 100, 6544.

⁽⁶⁾ Richey, H. G., Jr.; Philips, J. C.; Rennick, L. E. J. Am. Chem. Soc.
1965, 87, 1381. Richey, H. G., Jr.; Rennick, L. E.; Kushner, A. S.; Richey, J. M.; Philips, J. C. Ibid. 1965, 87, 4017. Pittman, C. U., Jr.; Olah, G. A.
Ibid. 1965, 87, 5632. Olah, G. A.; Spear, R. J.; Westerman, P. W.; Denis, M. Kidd 1974, 65 5855. J.-M. Ibid. 1974, 96, 5855.

⁽⁷⁾ Grob, C. A.; Spaar, R. Helv. Chim. Acta 1970, 53, 2119.

⁽⁸⁾ Gelin, R.; Gelin, S.; Albrand, M. Bull. Soc. Chim. Fr. 1972, 720. Olsson, L.-I.; Claesson, A.; Bogentoft, C. Acta Chem. Scand. 1973, 27, 1629.

⁽⁹⁾ Alcohols 2a-c were prepared by a standard procedure: Cowie, J. S.; Landor, P. D.; Landor, S. R. J. Chem. Soc., Perkin Trans. 1, 1973, 720. (10) Saunders, M.; Cox, D.; Lloyd, J. R. J. Am. Chem. Soc. 1979, 101,

^{6656.} (11) Stothers, J. B. "Carbon-¹³NMR Spectroscopy"; Academic Press: New York, 1972; p 76.

Table I. ¹³C NMR Chemical Shifts of Vinyl Cations 3a-c and Their Precursors 2a-c^a

$R^{1} \xrightarrow{1}_{C} C = C = C \xrightarrow{3}_{C} \xrightarrow{H}_{C}$ $R^{2} \xrightarrow{P}_{C} \xrightarrow{Q}_{C} \xrightarrow{Q}_{C} \xrightarrow{H}_{C}$ $HO_{5} \xrightarrow{1}_{C}$	$ \begin{array}{c} & & \\ & & \\ & \\ & \\ & \\ & \\ & \\ & \\ & $	
٤.	3	

				-		-			
compd	R ¹	R ²	C-1	C-2	C-3	C-4	C-5	C-6	C ₁ -CH ₃
3a	Н	Н	79.01	241.88	113.68	261.58	32.81	36.91	
3b	CH ₃	Н	90.34	243.97	114.43	259.16	32.64	36.63	9.46
3c	CH	CH ₃	101.55	245.39	113.97	257.64	32.43	36.44	16.29
2a	н	н	77.28	205.24	9 9 .90	68.89	29.33		
2b	CH,	Н	88.55	201.28	100.39	69.36	29.52 ^b	29.59 ^b	13.99
2c	CH	CH ₃	97.86	197.92	99.01	69.54	29.:	51	20.10

^a Specific assignments of C-5 and C-6 in the ions 3a-c tentatively analogous to allyl cations, ^b Assignment tentative.

Table II. Calculated Bond Lengths (Å) and π Densities ρ of Vinyl Cations 3^a

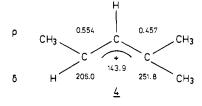
compd	C^1-C^2	C^2-C^3	C ³ −C ⁴	ρ2	ρ3	ρ4
3a	1.285	1.352	1.410	0.543	1.162	0.458
3b	1.287	1.358	1.403	0.518	1.167	0.481
3c	1.289	1.363	1.398	0.496	1.171	0.500

^a All calculations were carried out with the Gaussian 76 series of programs¹⁴ at the STO-3G basis set level.¹⁵ C-C bond lengths were optimized; standard values were selected for angles and C-H bond lengths.

the electron-deficient orbital at C2.12 If corrections for the precursors are considered, 10.8-ppm deshielding of C2 and 4.6-ppm shielding of C_4 can be attributed to the hyperconjugative electron donation of two methyl groups at C_1 . As in ordinary allyl cations, electron donation at one end increases the positive charge at this terminus (C₂) and decreases the charge at the opposite end (C₄).¹³

This interpretation of spectroscopic data is supported by ab initio MO calculations¹⁷ (Table II). The optimized bond lengths show that C_1-C_2 is identical with that in allene (1.288 Å),¹⁶ whereas C_2 - C_3 and C_3 - C_4 are similar as in allyl cations,¹³ in accord with the delocalized structure 3. The positive charge is located at C_2 and C_4 , the termini of the allylic cation.

Hyperconjugative electron donation by C1 methyl groups is also confirmed by the calculations. As derived from the ¹³C NMR spectra, electron density increases at C4 and decreases at C2 when methyl groups are added at C1. Simultaneously elongation of C_2-C_3 and shortening of the C_3-C_4 bond takes place. In valence bond terminology the contribution of resonance structure 3' increases from 3a to 3c. Calculated π densities indicate similar charge distributions in cation 3a and allyl cation 4.13 This is verified by the similarity of the ¹³C chemical shifts of the tertiary carbons in both species. The other carbons cannot directly be compared, since they are differently hybridized.



As part of an allene unit, C_3 and C_2 absorb at higher or lower field, respectively, than the corresponding allyl carbons of 4. C_2

in 3a-c is, to our knowledge, the most deshielded sp hybridized carbon reported so far for carbocations. Experiment and theory are thus in good agreement concerning the delocalized structure of vinyl cations 3a-c.

Acknowledgment. Support of the Deutsche Forschungsgemeinschaft to H.U.S. and the Fonds der Chemischen Industrie to H.M. is gratefully acknowledged.

Registry No. 2a, 34761-53-0; 2b, 56037-78-6; 2c, 2424-45-5; 3a, 80375-40-2; 3b, 80375-41-3; 3c, 80375-42-4.

Preparation, Structural Characterization, and Reactivity of $(PEt_3)_2(CO)Rh-Co(CO)_4$. A Quantitative Study of the Reversible Heterolytic Cleavage of the Polar Rh-Co Bond

David A. Roberts, ^{la} William C. Mercer, ^{la} Susan M. Zahurak,^{1a} Gregory L. Geoffroy,^{*1a} C. W. DeBrosse,^{1a} Marion E. Cass,^{1b} and Cortlandt G. Pierpont*1b

Department of Chemistry, The Pennsylvania State University University Park, Pennsylvania 16802 and the University of Colorado Boulder, Colorado 80309 Received June 15, 1981

A large number of heteronuclear metal-metal bonded compounds have been prepared and characterized, but relatively few have had their chemistry explored and even less have been shown to express catalytic activity.²⁻⁴ This is surprising in view of the unique reactivity features which should accrue as a result of adjacent metals with differing sets of chemical properties. The lack of catalytic activity appears to be due in part to the absence of open coordination sites or easily dissociable ligands in the complexes examined and the fact that relatively few contain one of the more active second-row metals such as rhodium. Another problem inherent with low-valent metal-metal bonded complexes is their susceptibility to cleavage of the metal-metal bond during reaction.^{2,5,6} A number of examples of such cleavage reactions have been reported but little quantitative data are available.5-10 We describe herein the preparation and characterization of $(PEt_3)_2(CO)Rh-Co(CO)_4$ (1), a coordinatively unsaturated polar

- 1908, 54, 525.
 (5) Meyer, T. J. Prog. Inorg. Chem. 1975, 19, 1.
 (6) Vahrenkamp, H. Angew. Chem., Int. Ed. Engl. 1978, 17, 379.
 (7) Ellis, J. E. J. Organomet. Chem. 1975, 86, 1.
 (8) Pearson, R. G.; Dehand, J. J. Organomet. Chem. 1972, 36, 113.
 (9) Davison, A.; Ellis, J. E. J. Organomet. Chem. 1972, 36, 113.
- (10) (a) Burlitch, J. M. J. Am. Chem. Soc. 1969, 91, 4562. (b) Ibid. 1969, 91, 4563.

⁽¹²⁾ Apeloig, Y.; Schleyer, P. v. R.; Pople, J. A. J. Am. Chem. Soc. 1977, 99. 5901.

⁽¹³⁾ Mayr, H.; Förner, W.; Schleyer, P. v. R. J. Am. Chem. Soc. 1979, 101, 6032; 1980, 102, 3663.

⁽¹⁴⁾ Binkley, J. S.; Whiteside, R. A.; Hariharan, P. C.; Seeger, R.; Pople,
J.; Hehre, W. J.; Newton, M. P. QCPE, Program No. 368, Indiana University.
(15) Hehre, W. J.; Stewart, R. F.; Pople, J. A. J. Chem. Phys. 1969, 51,

²⁶⁵⁷

⁽¹⁶⁾ Radom, L.; Lathan, W. A.; Hehre, W. J.; Pople, J. A. J. Am. Chem. Soc. 1971, 93, 5339.

⁽¹⁷⁾ For MO calculations of the unsubstituted and monomethyl-substituted cations, see: Mirejovsky, D.; Drenth, W.; Duijneveldt, F. B. v. Recl. Trav. Chim. Pays-Bas. 1979, 98, 388.

 ⁽a) Pennsylvania State University.
 (b) University of Colorado.
 (2) Roberts, D. A.; Geoffroy, G. L. In "Comprehensive Organometallic Chemistry"; Wilkinson, G., Stone, F. G. A., Abel, E. W., Eds.; Pergamon (3) Gladfelter, W. L.; Geoffroy, G. L., Adv. Organomet. Chem. 1980, 18,

²⁰⁷

⁽⁴⁾ Vyazankin, N. S.; Razuvaev, G. A.; Kruglaya, O. A. Organomet. Chem. Rev. 1968, 3A, 323.